

Portable CamBar® Designer Series

650 Designer Series

Pre-Mix

Domestic Models

BAR650DSDX - Pre-Mix BAR650DSCP - Cold Plate BAR650DS - Base Model

Features & Benefits

- Engineered to fit in standard elevators to be easily moved between locations. Ideal for suites and smaller gatherings.
- Decorative counter and front and side panels for upgraded appearance to fit in any decor. Panels are made from a thermoformed ABS plastic with a clear finish for UV, scratch and chemical resistance. Counter is a granite pattern over a fiberglass composite structure.
- Unique detachable front lifts off, giving complete access to all storage areas for inventory and cleaning or routing soda lines, tubes and hoses.
- Sealed-in eight-circuit patented cold plate has unique "roof top" design that directs melted water immediately into drainage channels and into the waste water bin. Keeps ice colder longer.
- Premium quality Wunder-Bar® 5-button pre-mix soda gun offers fast, low foaming delivery.
- Oversized 7-bottle speed rail with towel grips is standard with all models. Detaches for easy cleaning. Built-in partitions keep bottles separated to prevent breakage.
- BAR650DSDX includes:

Deluxe model with one 5-button Wunder-Bar® gun, 1 sealed-in cold plate, 1 CO₂ tank chain, 1 speed rail, 1 waste water bin, 1 retainer strap, and 1 each 80 lb. (37 Kg.) ice sink and cover.

• BAR650DSCP includes:

One sealed-in cold plate, 1 CO₂ chain, 1 speed rail, 1 waste water bin, 1 retainer strap, and 1 each 80 lb. (37 Kg.) ice sink and cover.

. BAR650DS includes:

One speed rail, 1 waste water bin, 1 retainer strap, and 1 each 80 lb. (37 Kg.) ice sink and cover.

- Molded high-density polyethylene is impact resistant and easy to clean. Won't dent, crack, rust, chip or break.
- Reinforced aluminum chassis and polyurethane structural foam core ensures unsurpassed strength.
- One ice sink, 80 lb. (37 Kg.) capacity with slide back cover for optimum sanitation.
- Four each 6" (15,2 cm) swivel casters, 2 w/ brakes, for smooth transport across carpet, cement or grass.
- · Non-electrical.
- Minimal assembly required.
- Available in 4 decor combinations.



Specifier Identification No. _____

Model No._____

Quantity_____





Manhattan Decor Combination (667)



Carmel Decor Combination (669)



Chicago Decor Combination (770)



Premium quality 5-button, pre-mix soda gun by Wunder-Bar®.



Detachable front for easy access to inventory and routing lines, tubes and hoses.

Approvals



Portable CamBar® Designer Series

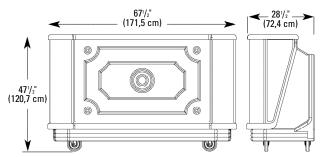
650 Designer Series

Pre-Mix


Domestic Models

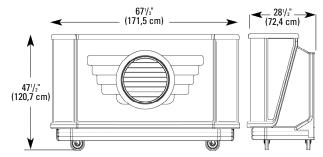
BAR650DSDX - Pre-Mix BAR650DSCP - Cold Plate

BAR650DS - Base Model

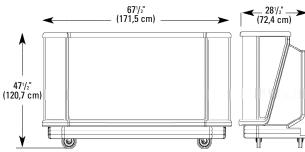


Sedona and Carmel Decor Packages - Front Panel Design





Manhattan Decor Package - Front Panel Design



Chicago Decor Package - Front Panel Design

BAR650DSDX / BAR650DSCP / BAR650DS

Specifications		Dimension Tolerance: +/- 1/4" (0,64 cm)	
Code	Description	Overall Dimensions L x W x H	Case lbs./cube Kg/m³
BAR650DSDX	Deluxe model with one 5-button Wunder-Bar® gun, 1 sealed-in cold plate, 1 CO₂ chain, 1 7-bottle speed rail, 1 waste water bin, 1 retainer strap, 1 each 80 lb. (37 Kg.) center ice sink and cover and decorative counter and front and side panels.	67'/2" x 28'/2" x 47'/2" (171,5 x 72,4 x 120,7 cm)	317 (59.09) 143,8 (1,67)
BAR650DSCP	1 sealed-in cold plate, 1 CO ₂ chain, 1 7-bottle speed rail, 1 waste water bin, 1 retainer strap, 1 each 80 lb. (37 Kg.) center ice sink and cover and decorative counter and front and side panels.	67'/2" x 28'/2" x 47'/2" (171,5 x 72,4 x 120,7 cm)	307 (59.09) 139,3 (1,67)
BAR650DS	1 7-bottle speed rail, 1 waste water bin, 1 retainer strap, 1 each 80 lb. (37 Kg.) center ice sink and cover and decorative counter and front and side panels.	67'/2" x 28'/2" x 47'/2" (171,5 x 72,4 x 120,7 cm)	217 (59.09) 98,4 (1,67)

Optional Accessories

☐ 730WS
730STP (2 each with Cambar)
730CHN (1 each with Cambar)
☐ 730SR (1 each with Cambar)

Standard Colors

- ☐ Manhattan Black base, Coal countertop and Brushed Pewter panels (667)
- ☐ Sedona Granite Sand base, Cocoa countertop and Light Burlwood panels (668) ☐ Carmel - Black base, Coal countertop and Dark Burlwood panels (669)
- Chicago Black base, Coal countertop and smooth Brushed Pewter panels (770)

Architect Specs

The pre-mix designer series portable bar shall be a Cambar650 Designer Series, manufactured by Cambro Mfg. Co., Huntington Beach, CA 92647 U.S.A. It shall be a Cambro Model... It shall be constructed of molded high-density polyethylene and foam-injected polyurethane with a built-in bumper and have a decorative counter and front and side panels. It shall have an access passage in the compartment for a water line or electrical cord. It shall have 4 each 6" (15,2 cm) swivel casters, 2 w/ brakes, on a molded-in aluminum

chassis. It shall be available with a Premium 5-button Wunder-Bar® pre-mix soda gun, sealed-in 8-circuit "roof top" design cold plate and CO_2 chain. It shall have an oversized, 7-bottle partitioned speed rail with towel grips, a waste-water bin and an 80 lb (37 Kg.) ice sink and slide-back cover. It shall have 1 retainer strap. It shall have a detachable front that lifts off. All models shall be available in four decor combinations.

Approvals



